SUBJECT: SCOPE OF DOCUMENT

CONTAINS :

- **1-0 General Description**
- 2-0. Input Requirements
- 3-0. Output Requirements
- 4-0. Reliability
- 5-0. Environment
- 6-0. Safety
- 7-0. Mechanical Characteristics

1-0. General Description

The purpose of the document is to specify a <u>Single phase AC input</u>, <u>single output</u> switching power supply. This specification is suitable for: <u>EA1019KHES</u> <u>Series</u> This product is AC to DC switching power transfer device, it can provide for an <u>24V, 1.0A max & 24W max</u> DC output with constant voltage source. This Specification defines the input, output, performance characteristics, environment, noise and safety requirement for a power supply.

2. Input Electrical Specification

2-1. AC Input Voltage

Maximum Voltage: 264Vac Normal Voltage: 100~240Vac Minimum Voltage: 90Vac

2-2. AC Input Frequency

Maximum Frequency:	63Hz
Normal Frequency:	50~60Hz
Minimum Frequency:	47Hz

2-3. Input Current

a. <u>0.8A</u> (Max.) @ 115Vac input with full load.
b. <u>0.4A</u> (Max.) @ 230Vac input with full load.

2-4. Energy saving standards :

Designed to meet the following standard CoC Tier <u>II</u>

2-4-1. Efficiency

Average Efficiency 86.804% minimum at 115Vac/60Hz & 230Vac/50Hz input voltage and 25%, 50%, 75% &100% of max output current. Meet CoC Tier II requirement 76.804% minimum at 115Vac/60Hz & 230Vac/50Hz input voltage and 10% of max output current. Meet CoC Tier II

2-4-2 No Load Power Consumption:

No Load Watt < 0.075W at 115Vac/60Hz & 230Vac/50Hz input voltage.

2-5. Configuration

2-wire AC input (Line .Neutral)

2-6. Input Fuse

The hot line side of the input shall have a fuse, rating $(\underline{T2.0A/250V})$

2-7. Inrush Current

40A at 115 Vac **80A** at 230 Vac At cold start, maximum load.

2-8. Line Regulation

This line regulation is less than $\pm 1\%$, of rated output voltage @ full load.

2-9. Hold Up Time

<u>8.3mSec</u>., @ Normal line, with full load.

2-10. Rise Time

<u>50mSec</u>., @ Rated AC input, with full load. From 10% to 90% of output voltage.

2-11. Turn-ON Time

The output voltage should rise to 90% of rated output voltage in less than <u>**3 Sec.**</u> from AC apply to 100Vac from start up.

3-0. Output Requirements

3-1. Output Voltage and Current

Output Voltage (Vdc)	Current Min.(A)	Current Max.(A)	
<u>+24V</u>	<u>0</u>	<u>1.0A</u>	

3-2. Load Regulation

Voltage (Vdc)	Tolerance (%)	Regulation (Vdc)	
+24V	+5/, -5	22.8V~25.2V	

3-3. Dynamic Load Regulation

 $\pm 5\%$ excursion for 50% - 100% or 100% - 50% load change of DC output at any frequency up to 1KHz(duty 50%)

3-4. Ripple & Noise

The power supply shall not exceed the following limits on the indicated voltage for 60Hz or 50Hz ripple, Switching frequency ripple and noise and dynamic load variations measured with a 20MHz bandwidth

Output	Ripple/Noise	
+24V	Vp-p 240mV	

Ripple / Noise: 60Hz ripple + switching ripple and noise Ripple & Noise are measured at the end of output cable which are added a 0.1uF ceramic capacitor and a 47uF electrolytic capacitor

3-5. Over Load Protection

180% max of rated output current.

The adapter can withstand continuous short at DC output and no damage. It will enter into normal condition if the fault condition is removed.

3-6. Short-Circuit Protection

The adapter can withstand continuous short at DC output and no damage. It will enter into normal condition if the fault condition is removed.

3-7. Stability

<u>2%</u> Max. at constant load with constant input (after <u>30 minutes</u> of operation).

3-8.Temperature Rise

Less than 45 on top/bottom case at normal AC input & 80% load of DC output at environment temperature 25 .

3-9. Drop-out

Output voltage shall remain within the specified regulation range, through the absence of a line input during 1/2 cycle, at full load and normal AC line input

3-10. Voltage Isolation

The DC ground will be isolated from the AC neutral and AC line.

4-0.Reliability

4-1. MTBF (MIL-HDBK-217F)

The power supply shall be designed and produced to have a mean time between failure (MTBF) of 100,000 hours at 25 degrees C

5-0. Environment

5-1 Temperature

- a. Operating : 0 to 40
- b. Storage : -20 to 85

5-2 Humidity

a. Operating : 10 to 90 %

b. Storage: 5 to 90 %

5-3 Altitude

From sea level to 5,000 Meter (operation) and 5,000 Meter (non operation)

6-0. Safety

6-1. Hi-Pot Test

4242Vdc 3mA 2Sec. between primary and secondary circuit

6-2. Insulation Test

500Vdc, 3 Sec. between primary and secondary circuitIR should 50 MΩ.

6-3. Leakage Current

250uA,at 240Vac/50 Hz

6-4. Safety

CB, CE, TUV

6-5. EMS

Items	Specification	Reference	
ESD	Contact: ± 4KV	IEC 61000-4-2	
ESD	Air: ±8KV	IEC 01000-4-2	
RS	Frequency:80~1000MHz Field Strength: 3V/M, 80% AM(1KHz)	IEC 61000-4-3	
EFT	1.0 KV on input AC power ports.	IEC 61000-4-4	
SURGE Line to Line: ±1KV (peak)		IEC 61000-4-5	

6-6. EMI

Comply with Standards CISPR 32, EN 55032 Class B FCC PART 15 Class B

7-0. Mechanical Characteristics

7-1. Physical Size : 66.5L x 26W x 64H (mm)

7-2. Enclosure material : 94V-0 minimum

7-3. Output Cable (Reference) : UL2468 #18

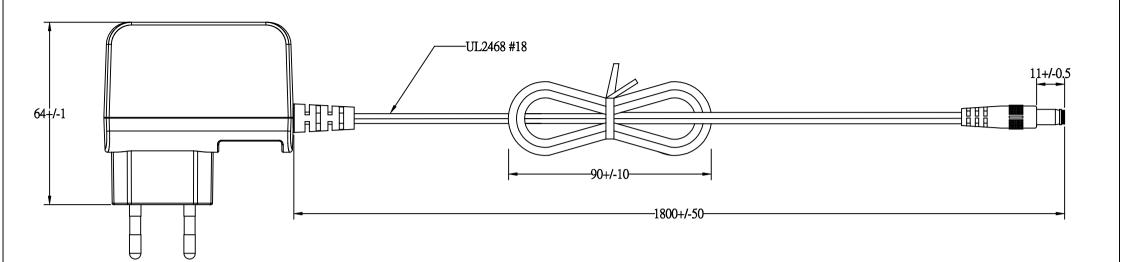
7-4. Vibration Test

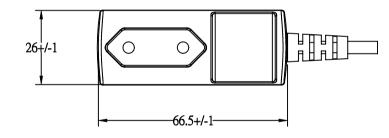
The vibration frequencies are set at 20Hz, with total amplitude of 1.5mm Along the 3 directions namely X-Y-Z. The each direction should be vibrated for 60 minutes, after testing no abnormal electrical or mechanical should occur.

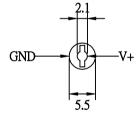
7-5. Drop Test (Referencing to CSA C22.2 No.950/UL1950/UL1310/EN62368)

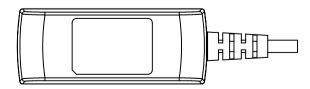
Products shall be dropped from a height of 1000 mm onto a horizontal surface consists of hardwood at 13mm thick , mounted on two layers of plywood each 19mm to 20mm thick , all supported on a concrete or equivalent non-resilient floor. Upon conclusion of test , the equipment cannot into hazardous moving parts and hazardous voltage circuits need be operational , and need meet Hi-Pot specification requirement.

7-6. Net Weight (Reference) : $\underline{110 \pm 10 \text{ g}}$









	EDACPOWER ELECTRONICS CO., LTD.				APPROVED
N	MODEL	EA1019KHES(TO	1)UNIT	mm	DESIGNED
C	olor	BLACK	SCALE		CHECK
•	cus.		DATE	2020-03-11	DRAWING L.J.YU

27.5+/-0.5 EDACE EDACPOWER ELEC. AC Adapter Model: EA1019KHES AC Input: 100-240Vac, 0.8A, 50-60Hz DC Output: 24.0V==1.0A 24.0W CAUTION FOR INDOOR USE ONLY I.T.E. USE ONLY



P/N.: 312 Background: Black color Character: Silver color Unit: mm

19+/-0.5